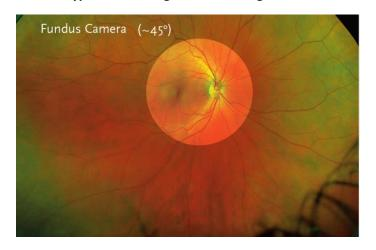


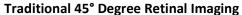
## **HD Ultra-Wide Field Retina Screening Exam**

Early detection of eye disease is critical for your eye health

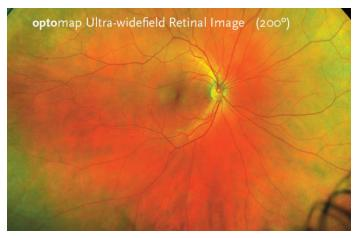
Ultra-Wide Field Imaging is safe, **NEW**, and the most advanced digital retinal examination which improves the doctor's ability to view your retinal health using a high-resolution picture.

- These Ultra-Widefield Images can be done in place of dilation for most routine visits.
- Promotes **COVID-19 safety** with less face to face provider contact during retinal exam.
- Our doctors recommend this ANNUALLY for adults and baseline then every few years for children.
- Our doctors strongly recommend this for patients with a personal or family history of **MELANOMA**, **diabetes**, **hypertension**, **high cholesterol**, **glaucoma**, **macular degeneration**, **floaters**, **or retinal detachment**.





Patient Signature (Parent if Minor)



**Optos 200° Ultra-Widefield Retinal Imaging** 

Date

The HD-UWF Retinal Screening Examination is an <b>additional charge of \$45</b> to the basic eye exam:
Please note: Insurance will not cover the HD-UWF Imaging Examination for routine visits.
I AGREE TO have my retinal health evaluated with the HD-UWF Retina Imaging Exam
I DO NOT wish to have the HD-UWF Retinal Imaging Exam.